

TURLOCK POLICE DEPARTMENT

MONTHLY REPORT MARCH **STAFF UPDATE** PRESENTED TO COUNCIL: APRIL 24, 2018



TPD Tip Line • 668-5550 ext. 6780 • TPDtipline@turlock.ca.us

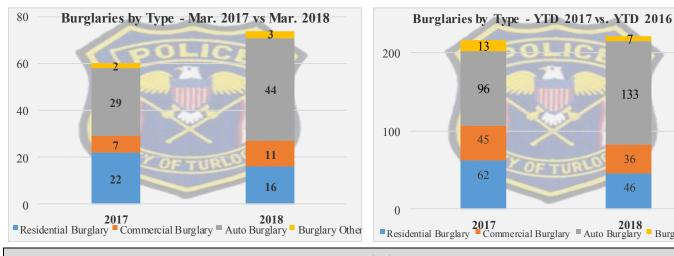
DEPARTMENT STATISTICS:

Mar. 2017: 423

Current information as of 4/17/18

TOP 3 CALLS FOR SERVICE							
<u>Mar. 2017:</u>	<u>Mar. 2018:</u>	<u>% Chg.:</u>	<u>2017 YTD</u> (JanMar.):		<u>2018 YTD</u> (JanMar.):	<u>% Chg.:</u>	
Suspicious Person (139)	Suspicious Person (149)	+7%	Suspicious	Person (454)	Suspicious Person (467)	+3%	
Disturbance—Verbal (141)	Disturbance—Verbal (133)	-6%	Disturbance—Other (362)		Code 6 / Investigation (348)	-4%	
Disturbance—Other (116)	Code 6 / Investigation (133)	N/A	Disturbance	—Verbal (361)	Disturbance—Verbal (377)	+4%	
BURGLARIES BY TYPE							
	<u>Mar. 2017:</u> <u>Mar</u>	<u>. 2018:</u>	<u>% Chg.:</u>	<u>2017 YTD</u> (JanMar.):	<u>2018 YTD</u> (JanMar.):	<u>% Chg.:</u>	

	<u>Mar. 2017:</u>	<u>Mar. 2018:</u>	<u>% Chg.:</u>	<u>(JanMar.):</u>	<u>(JanMar.):</u>	<u>% Chg.:</u>
Auto Burg.	29	44	+52%	96	133	+39%
Residential Burg.	22	16	-27%	62	46	-26%
Comm. Burg.	7	11	+57%	45	36	-20%
BurgOther	2	3	+50%	13	7	-46%



ARRESTS

Mar. 2018: 319

% Chg.: -25%

133

36

46

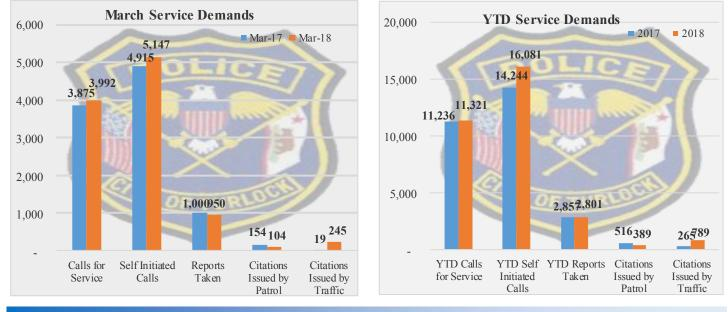
Burglary Other

	RESPONSE TIMES									
March						YTD (Ja		% Chg. in YTD		
	<u>2</u>	<u>017:</u>	<u>2(</u>	<u>)18:</u>	<u>2017:</u>		<u>20</u>	<u>18:</u>	Calls Rec'd:	Response Time:
Priority 1	60	07:04	69	7:20	201	07:12	188	06:35	-7%	-9%
Priority 2	212	12:21	265	16:59	623	11:48	698	13:24	+12%	+14%
Priority 3	1,534	43:15	1,530	39:57	4,471	39:38	4,381	38:42	-2%	-2%
Priority 4	309	53:24	273	54:42	826	55:10	758	54:22	-8%	-2%

TOP 3 CALLS FO	R SERVICE FOR PATROL BY VOTI	NG DISTRICT—SEPTEMBER & O	CTOBER 2017
District 1:	District 2:	District 3:	District 4:

Unable to complete as this component requires a manual count. No staff available to complete this at this time.

SERV	ICE 1	DEMANDS	5:					Curr	ent information as	of 4/18/18		
	CALLS FOR SERVICE						SELF INITIATED					
Ma	ır.	2017 YTD	2018 YTD	YTD % Chg.:		Mar.	Mar.	2017 YTD	2018 YTD	YTD %		
<u>'17:</u>	<u>·18:</u>	(JanMar.):	(JanMar.):	11D /0 Clig		<u>·17:</u> <u>·18:</u>		(JanMar.):	(JanMar.):	Chg.:		
3,875	3,992	11,236	11,321	+1%		4,915	5,147	14,244	16,081	+13%		
		REPORTS	S TAKEN				(CITATIONS ISSU	JED			
Ma	ır.	2017 YTD	2018 YTD	VTD % Chai		Patrol	Traffic Unit	2017 YTD Dept. Total	2018 YTD Dopt Total	YTD %		
<u>'17:</u>	<u>·18:</u>	(JanMar.):	(JanMar.):	YTD % Chg.:		Mar. '18	Mar. '18	(JanMar.):	Dept. Total (JanMar.):	Chg.:		
1,000	950	2,857	2,801	-2%		104	245	781	1,187	+52%		



SPECIAL DEPLOYMENT EFFORTS:

- In March. 7 Downtown Overtime Extra Patrol shifts were worked. Officers are allowed to sign-up to work non-mandatable 1 overtime shifts to provide extra patrols, specifically to downtown and city parks to address City Ordinance issues, illegal nuisance behaviors, and other criminal violations.
- 2. Daily, the Traffic Safety Unit patrols school areas during morning and afternoon traffic for extra traffic enforcement to ensure the safety of students.
- 3. Special Investigations Unit (SIU) served a search warrant in the 1000 block of Carousel Court related to a marijuana cultivation operation. Recovered 7 firearms including an assault weapon and a handgun with obliterated serial numbers. Also recovered were 300 marijuana plants. 1 adult arrest made.
- SIU participated in a human trafficking operation with the Sheriff's Office and Probation. 4 arrests were made during the 4. operation related to prostitution and pimping.
- 5 The Traffic Safety Unit (TSU) provided extra patrols around both high schools on March 14, 2018, for planned school walk outs. No issues occurred.
- TSU, volunteers (VIPS), and Explorers worked the Kettle Dash Run for traffic safety and road closure assistance. 6. Approximately 300 runners participated.

ANIMAL SERVICES & PET OF THE MONTH:

- During March, Animal Services Officers visited 123 residents for pet license enforcement. 1
- 2. April Pet of the Month is "Hunter," an 8 month old Terrier mix. See Animal Services presentation or Facebook page for more information.

SOCIAL MEDIA EFFORTS:

• Crime Stoppers Posts

- Public education through our social media pages is helping the Department communicate information to the public on a variety 1. of topics including but not limited to:
 - Daily posts of Supervisor Patrol Logs Police Department Recruitments
 - Personal/Traffic Safety Tips
- Press Releases
- City Recruitments
- 2. Department social media pages statistics (updated from January 2018 report):
 - Facebook—10,815 (+77 likes)
 - Twitter—5,845 followers (+49 followers)
 - Instagram—2,001 followers (+84 followers)

- YouTube—30 subscribers
- NextDoor—5,472 total members (+76 new members / 4,434 claimed households in Turlock)
- Current information as of 4/18/18

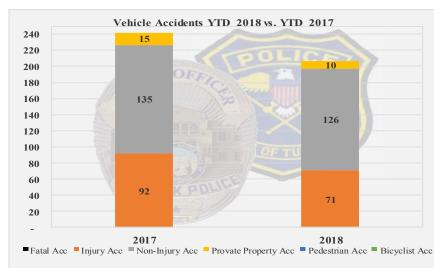
PART ONE CRIMES:

2018	JAN	FEB	MAR	2018 YTD Crime		YTD 2018	YTD % Diff. '18 vs '17
Homicide	0	0	0	0.00	1	0	-100%
Forcible Rape	6	2	4	0.16	5	12	+140%
Robbery	5	11	7	0.32	27	23	-15%
Agg. Assault	21	25	18	0.88	76	64	-16%
Burglary	31	30	30	1.25	119	91	-24%
Larceny	126	128	123	5.17	374	377	+1%
Veh. Theft	42	20	25	1.19	114	87	-24%
TOTAL	231	216	207	8.97	716	654	-9%
	U	CR 5 Y	EAR	AVERAG	E		
2018		YT 201	_	5 YR AV (YTD Jan-Ma		% E '18 5 Yr	VS
Homicide		0		0.4		-10	0%
Forcible Rape		12		3.4		+25	
Robbery Agg. Assault		23 64		25.6		-10	
Burglary		91		140		-35	
Larceny		37		409.4		-89	
Veh. Theft TOTAL		<u> </u>		130.8 781.2		-33 -16	

TRAFFIC ACCIDENTS:

(*Pending 1 Accident Report)

	Population	Staff Level	Officers per Capita	Pedestrian Accidents	Bicyclist Accidents	Fatal Accidents	Injury Accidents	Non-Injury Accidents	Private Prop. Accidents	TOTAL ACC
Mar. 2017	72,796	78	1.07	3	3	0	44	35	4	83
Mar. 2018	72,796	78	1.07	1	1	0	23	47	4	74
% Chg.	-	-	-	-67%	-67%	-	-48%	+34%	-	-11%
2017 YTD (JanMar.)	72,796	78	1.07	8	6	0	92	135	15	242
2018 YTD (JanMar.)	72,796	78	1.07	4	1	0	71	126	10	207
% Chg.	-	-	-	-50%	-83%	-	-23%	-7%	-33%	-15%



PRIMARY TRAFFIC COLLISION FACTORS									
Mar. 2017:	Mar. 2018:								
Failure to Yield Right of Way (7)	Failure to Yield Right of Way (3)								
Speeding (5)	Red Light Violation (3)								
Stop Sign Violation (5)									
Red Light Violation (4)									

*PCF's listed of only 3 or more