General Overview

California sales tax receipts decreased by 0.2% over the same quarter from last year, with Northern California reporting a 0.9% decrease compared to a 0.3% increase for Southern California. Sales tax receipts for the City of Turlock increased by 13.8% over the same period.


Economic Activity: Real Gross Domestic Product (GDP) increased at an annual rate of 1.6% in the first quarter of 2023. U.S. inflation decreased to 5.0% in March of 2023 compared to the same month a year ago. California's headline inflation was 5.4% year over year as of February of 2023. (DIR, BEA, BLS, April Finance Bulletin)

Employment: The U.S. unemployment rate decreased slightly to 3.5% in March of 2023. California's unemployment rate increased slightly to 4.4% in March of 2023, 0.3 percentage point higher than November of 2022 rate of 4.1%. (BLS, March Finance Bulletin)

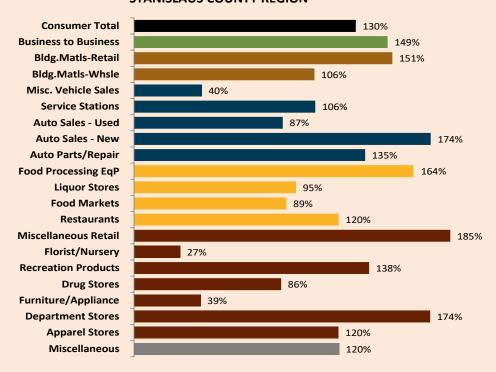
Personal Income: U.S. personal income increased by 6.2% for the first quarter of 2023, compared to same quarter previous year. Compensation of employees increased by 6.9% while personal current taxes decreased by 6.5% from the previous period, resulting in a net gain of 8.4% in disposable income. The increase of disposable income generated a 20.6% increase in US personal savings for the first quarter of 2023, compared to same quarter previous year. (BEA)

Quarterly Business Activity Performance Analysis

2023Q1 Taxable Sales \$ 429.8 million 2022Q1 Taxable Sales \$ 392.1 million Percent Change 9.6%



1st Quarter 2023 Sales Tax & Capture Gap Analysis Report STANISLAUS COUNTY REGION



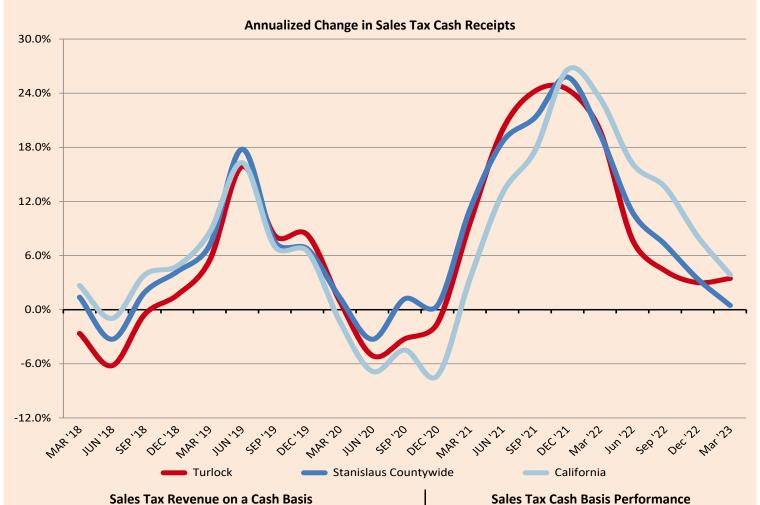
Top 25 Sales & Use Tax Generators

The list is alphabetical and is based on sales from April, 2022 through March 2023. These twenty five businesses generate 52.8% of Turlock's Sales and Use Tax Revenue.

AMAZON.COM - EC
AMAZON.COM SERVICES - EC
ARCO AM/PM MINI MARTS
BONANDER PONTIAC/BUICK/GMC
CHEVRON SERVICE STATIONS
COSTCO WHOLESALE
FIRE HOUSE COOPERATIVE - MMD
GARTON FORD TRACTOR
HOME DEPOT

IND. ELECTRIC SUPPLY
JKB ENERGY
JOE M.GOMES AND SONS
KOHL'S DEPARTMENT STORES
LOWE'S HOME CENTERS
MCDONALD'S RESTAURANTS
N & S TURLOCK
ROSS STORES

SAFEWAY SERVICE STATIONS
SHELL SERVICE STATIONS
SMITH CHEVROLET
TARGET STORES
TJ MAXX
TURLOCK CRYSLR DDGE JEEP RAM
VALERO SERVICE STATIONS
WAL MART STORES



Jaies Tax Nevertue off a Casif Dasis				
			a/ a l	
	2023Q1	2022Q1	% Change	
General Retail	1,963,423	1,218,846	61.1%	
Food Products	795,590	728,235	9.2%	
Transportation	863,849	842,961	2.5%	
Construction	281,054	474,707	-40.8%	
Business To Business	434,571	525,982	-17.4%	
Miscellaneous	58,887	57,162	3.0%	
Gross 1%	4,397,373	3,847,893	14.3%	
County Pool	797,565	722,582	10.4%	
State Pool	3,292	4,946	-33.4%	
County Sharing	(259,911)	(228,771)	-13.6%	
Administration	(25,303)	(28,805)	12.2%	
Subtotal	515,643	469,952	9.7%	
Total Sales Tax	4,913,016	4,317,846	13.8%	

Stanislaus County			
% Change			
Ceres	-3.7%		
Modesto	-3.2%		
Newman	-9.2%		
Oakdale	-7.8%		
Patterson	5.2%		
Riverbank	-8.6%		
Turlock	13.8%		
Waterford	-33.7%		
Hughson	-28.9%		
Stanislaus County	-9.1%		
Countywide	-2.6%		